



Overview

Author(s)	Ben Steenhuisen and Richard Baxter		
Problem	cashier		
Source	cashier.java		
	cashier.py		
	cashier.c		
	cashier.cpp		
	cashier.pas		
	cashier.hs		
Input file	stdin		
Output file	stdout		
Time limit	1 second		
Number of tests	10		
Points per test	10		
Detailed feedback	Yes		
Total points	100		

The maximum total score is 100 points.

http://olympiad.cs.uct.ac.za/contest.html









Cashier

Ben Steenhuisen and Richard Baxter

Introduction

Sybil wants Basil to upgrade the reception's cashier, claiming it is old and cannot handle the amount of money going through it each day. Help Basil prove that their cashier is still good enough.

Task

The cashier only remembers the last K bills. After receiving each bill, it should print the total of the last K bills (since that is all it can remember). To help determine whether the cashier is working correctly, Basil has asked you to calculate the maximum such total it should be printing. In other words, the maximum sum of any K consecutive bills.

Example

The cashier has received N = 5 bills and can only remember the last K = 3. The following bills received were 9, 13, 2, 11 and 6. Table 1 lists the numbers the cashier remembers after receiving each bill and the total it should be printing.

Bill	Cashier's			Total
received	memory			printed
9			9	9
13	9 13			22
2	9	13	2	24
11	13 2 11			26

Table 1: Numbers for the example.

After the cashier receives the third bill, it remembers all of them (9, 13 and 2) and should print a total of 24. It then receives the fourth bill of 11, forgets the first bill of 9 and should print a total of 26. The highest total the cashier should print is therefore 26.

Input (stdin)

The first line contains two space-separated integers: N and K. N represents the number of bills. K represents the number of bills that the cashier keeps in memory. The next N lines each hold a single integer: the value of a bill.



Sample output

26

43

9 13 2

11

Constraints

Sample input

• $3 \le K < N \le 300\,000$

Output (stdout)

Additionally, in 50% of the test cases:

Output a single integer: the largest sum found.

• $3 \le K < N \le 100\,000$

Time limit

 $1~{\rm second.}$

Detailed feedback

Detailed feedback is enabled for this problem.

Scoring

A correct solution will score 100% while an incorrect solution will score 0%.



Writing IOI'06 Day 1 – Task 1



DECIPHERING THE MAYAN WRITING

Deciphering the Mayan writing has proven to be a harder task than anticipated by the early investigations. After almost two hundred years, very little of it was actually understood. It has been only in the last three decades that real advances have been made.

Mayan writing is based on small drawings known as glyphs which represent sounds. Mayan words are normally written as glyphs put together at various positions.

One of several problems in deciphering Mayan writing arises in the order of reading. When placing several glyphs in order to form a word, Mayan writers sometimes decided the position based more on their own esthetic views than on any particular rule. This leads to the fact that, even though the sound for many glyphs is known, sometimes archaeologists are not sure how to pronounce a written word.

The archaeologists are looking for a special word W. They know the glyphs for it, but they don't know all the possible ways of arranging them. Since they knew you were coming to IOI'06, they have asked for your help. They will provide you with the g glyphs from W and a sequence S of all the glyphs (in the order they appear) in the carvings they are studying. Help them by counting the number of possible appearances of the word W.

TASK

Write a program that, given the glyphs for W and the sequence S of glyphs in the carvings, counts the number of possible appearances of W in S; that is, every sequence of consecutive g glyphs in S that is a permutation of the glyphs in W.

CONSTRAINTS

1 ≤ <i>g</i> ≤ 3 000	the number of glyphs in W
g ≤ S ≤ 3 000 000	where $ S $ is the number of glyphs in the sequence S

INPUT

Your program must read the following data from the file writing.in

writing.in	DESCRIPTION
4 11	LINE 1: Contains 2 space-separated integers that represent g and S .
cAda	LINE 2: Contains g consecutive characters that represent the glyphs
AbrAcadAbRa	in W. Valid characters are 'a'-'z' and 'A'-'Z'; uppercase and
	lowercase characters are considered different.
	LINE 3: Contains S/ consecutive characters that represent the glyphs
	in the carvings. Valid characters are 'a'-'z' and 'A'-'Z';
	uppercase and lowercase characters are considered different.

OUTPUT

Your program must write the following data to the file writing.out

writing.out	DESCRIPTION
2	LINE 1: Must contain the count of possible appearances of W in S.

GRADING

For a set of test cases worth a total of 50 points, each test run will meet the requirement that $g \le 10$.

IMPORTANT NOTE FOR PASCAL PROGRAMMERS

By default in FreePascal, a variable of type string has a size limit of 255 characters. If you want to use strings longer than that, you should add the directive {\$H+} to your code just below the program ...; line.

Pyramid IOI'06 Day 1 – Task 2



PYRAMID

After winning a great battle, King Jaguar wants to build a pyramid that will serve both as a monument to remember his victory and as a tomb for the brave soldiers that died in battle. The pyramid will be built in the battlefield and will have a rectangular base of a columns by b rows. Inside it, at ground level, is a smaller, rectangular chamber of c columns by d rows that will contain the corpses and weapons of the fallen soldiers.

The King's architects have surveyed the battlefield as an m columns by n rows grid and have measured the elevation of each square as an integer.

Both the pyramid and the chamber are to be built covering complete squares of the grid and with their sides parallel to those of the battlefield. The elevation of the squares of the internal chamber must remain unchanged but the remaining terrain of the base of pyramid will be leveled by moving sand from higher squares to lower ones. The final elevation of the base will be the average elevation of all the squares of the base (excluding those of the chamber). The architects are free to locate the internal chamber anywhere within the pyramid as long as they leave a wall at least one square thick surrounding the chamber.

Help the architects pick the best place to locate the pyramid and the internal chamber so that the final elevation of the base is the maximum possible for the sizes given.

The figure shows an example of the battlefield; the number in each square represents the elevation of the terrain in that particular position of the field. The gray squares represent the base of the pyramid while the surrounded white squares represent the chamber. This figure illustrates an optimal placement.

	1	2	3	4	5	6	7	8
1	1	5	10	3	7	1	2	5
2	6	12	4	4	3	3	1	5
3	2	4	3	1	6	6	19	8
4	1	1	1	3	4	2	4	5
5	6	6	3	3	3	2	2	2

TASK

Write a program that, given the dimensions of the field, the pyramid, and the chamber along with the elevation of every square in the field, locates both the pyramid in the field and the chamber inside the pyramid so that the elevation of the base is the maximum possible.

CONSTRAINTS

 $3 \le m \le 1000$ $3 \le n \le 1000$ $3 \le a \le m$ $3 \le b \le n$ $1 \le c \le a - 2$ $1 \le d \le b - 2$ All elevations are integers in the range from 1 to 100. Pyramid IOI'06 Day 1 – Task 2



INPUT

Your program must read the following data from the file the pyramid.in

pyramid.in	DESCRIPTION
8 5 5 3 2 1	LINE 1: Contains six space-separated integers, respectively: <i>m</i> , <i>n</i> , <i>a</i> ,
1 5 10 3 7 1 2 5	<i>b</i> , <i>c</i> , and <i>d</i> .
6 12 4 4 3 3 1 5	NEXT <i>n</i> LINES: Each line contains <i>m</i> space-separated integers that
2 4 3 1 6 6 19 8	represent the elevations of one row of the grid. The first of these
1 1 1 3 4 2 4 5	lines represents the top row (row 1) of the grid, and the last line
6 6 3 3 3 2 2 2	represents the bottom row (row <i>n</i>). The <i>m</i> integers in each line
	represent the elevations of squares of that row starting from
	column 1.

OUTPUT

Your program must write the following data to the file the pyramid.out

pyramid.out	DESCRIPTION
4 1	LINE 1: Must contain 2 space-separated integers that represent the
6 2	upper-left corner of the base of the pyramid, the first number
	being the column and the second the row.
	LINE 2: Must contain 2 space-separated integers that represent the
	upper-left corner of the chamber inside the pyramid, the first
	number being the column and the second the row.

NOTE: If there are multiple optimal placements, then any one of them you output will be considered correct.

GRADING

For a number of test cases worth a total of 30 points, every test run will meet the following requirements: $3 \le m \le 10$

 $3 \le n \le 10$ $3 \le n \le 10$ Forbidden IOI'06 Day 1 – Task 3



Official version English Version 1.2

2

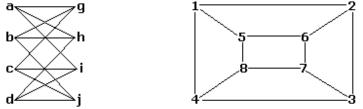
3

FORBIDDEN SUBGRAPH

Two undirected graphs *G* and *H* are said to be *isomorphic* if:

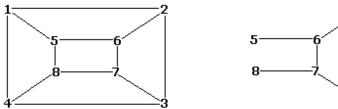
- they have the same number of vertices and
- a one-to-one correspondence exists between their vertices so that, for any two distinct vertices of *G*, there exists an edge between them if and only if there exists an edge between their corresponding vertices in *H*.

For example, the next two graphs are isomorphic, even though they look different here:

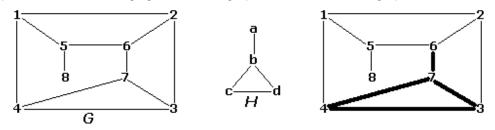


A possible one-to-one correspondence showing that these two graphs are isomorphic is given by {a-1, b-6, c-8, d-3, g-5, h-2, i-4, j-7}, but others exist too.

A *subgraph* of a graph *G* is a graph whose sets of vertices and edges are subsets of those in *G*. Note that *G* is a subgraph of itself. The following example shows a graph and one of its subgraphs:



We say that a graph *G* contains another graph *H* if there is at least one subgraph H' of *G* which is isomorphic to *H*. The following figure shows a graph *G* that contains the graph *H*.



TASK

Given two undirected graphs G and H, produce a subgraph G' of G such that:

- the number of vertices in *G* and *G*' is the same and
- H is not contained in G'.

Naturally, there may be many subgraphs G' with the above properties. Produce one of those subgraphs with as many edges as possible.

Forbidden IOI'06 Day 1 – Task 3



BASE ALGORITHM

Perhaps the most basic strategy to approach this problem is to consider the edges of G in the order that they are represented in the input file, then attempting to add them one by one to G', verifying at each step whether H is contained in G' or not. The correct implementation of this greedy algorithm will earn some points, but much better strategies exist.

CONSTRAINTS

3 ≤ <i>m</i> ≤ 4	The number of vertices of <i>H</i> .
3 ≤ <i>n</i> ≤ 1000	The number of vertices of G.

INPUT

You will be given 10 files forbidden1.in to forbidden10.in each with the following data:

forbiddenK.in	DESCRIPTION
3 5	LINE 1: Contains two space-separated integers, respectively: <i>m</i> and
0 1 0	n.
1 0 1	NEXT m LINES: Each line contains <i>m</i> space-separated integers and
0 1 0	represents one vertex of H in the order 1,, m. The i-th element
0 1 0 0 0	of the <i>j</i> -th line in this section is equal to 1 if vertices <i>i</i> and <i>j</i> are
1 0 1 0 0	joined by an edge in <i>H</i> and is equal to 0 otherwise.
0 1 0 1 0	NEXT n LINES: Each line contains n space-separated integers and
0 0 1 0 1	represents one vertex of G in the order 1,, n. The <i>i</i> -th element
0 0 0 1 0	of the <i>j</i> -th line in this section is equal to 1 if vertices <i>i</i> and <i>j</i> are
	joined by an edge in G and is equal to 0 otherwise.

Observe that, except for line 1, the above input represents the adjacency matrices of H and G.

OUTPUT

You must provide 10 files, one for each of the inputs. Each file must contain the following data:

forbiddenK.out	DESCRIPTION
#FILE forbidden K	LINE 1: The file header. The file header must contain
5	#FILE forbidden K
0 1 0 0 0	where K is a number between 1 and 10 that corresponds to the
1 0 0 0 0	input file solved.
0 0 0 0 0	LINE 2: Contains one integer: n.
0 0 0 0 0	NEXT n LINES: Each line contains <i>n</i> space-separated integers and
0 0 0 0 0	represents one vertex of G' in the order 1,, n. The <i>i</i> -th element
	of the <i>j</i> -th line in this section is equal to 1 if vertices <i>i</i> and <i>j</i> are
	joined by an edge in G', and is 0 otherwise.

Observe that, except for lines 1 and 2, the above output represents the adjacency matrix of G'. Note that there are many possible outputs, and that the above output is correct but not optimal.

GRADING

Your score will depend on the number of edges in the *G*' you output. Your score will be determined in the following way: you will receive a non-zero score for each output file only if it meets the task specification. If it does, your score will be calculated as follows. Let E_y be the number of edges in your output, let E_b be the number of edges in *G*' as computed by the BASE ALGORITHM, and let E_m be the maximum number of edges in the output of any of the contestants submissions. Your score for the case will be:

- $30 E_y / E_b$ if $E_y \le E_b$, or
- $30 + 70(\tilde{E}_y \tilde{E}_b) / (\tilde{E}_m E_b)$ if $E_y > E_b$.